**PLS-CHR-ST** 

## **PILEUS**

PLS-OTO-ST

**├**19"**├** 

PLS-OTO-ST

—19"—

## **Standard Features:**

Patented weight balanced mechanism Monofilament elastic webbing suspension Premium high-density, high-resiliency molded foam seat cushion encased in down Down encased cushioning Buttonless tufted back and seat cushion

Semi-attached back cushion

Tight seat cushion

Single-needle top-stitch with thick thread Manual articulating headrest

Lifetime warranty on frame and suspension Quick-ship delivery

Ten year warranty on mechanism

## **Options:**

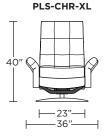
Disc base available in Natural Walnut or **Brushed Metal** 

Four star base available in Antique Brass, Burnished Bronze, or Polished Nickel

Please use actual leather, fabric, Crypton®, Sunbrella® and Ultrasuede® swatches when specifying furniture as the colors shown may vary due to the printing process.

**Note:** Patterned fabrics not suggested for this style.

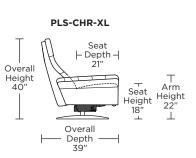
Wall Clearance: ST - 14", LG - 16", XL - 18"

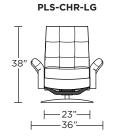


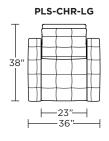




-36"-









PLS-CHR-LG

Overall

Depth -

Overall

Height

38"

Seat

⊢ Depth ⊢

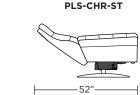
Arm

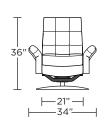
Height

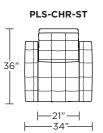
Seat

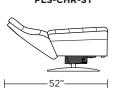
Height

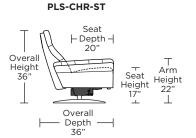
18"











Scale: 1/4 inch = 1 foot All dimensions are approximate and subject to change. Specify components from the sitting position.

V.03.28.19