# **Standard Features:**

Patented weight balanced mechanism Monofilament elastic webbing suspension Premium high-density, high-resiliency molded foam seat cushion encased in down

Down encased cushioning

Semi-attached back cushion

Tight seat cushion

Single-needle top-stitch with thick thread

Manual articulating headrest

Lifetime warranty on frame and suspension

Quick-ship delivery

Ten year warranty on mechanism

# **Options:**

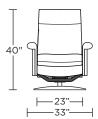
Disc base available in Natural Walnut or Brushed Metal

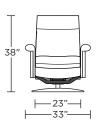
Four star base available in Antique Brass, Burnished Bronze, or Polished Nickel

Please use actual leather, fabric, Crypton®, Sunbrella® and Ultrasuede® swatches when specifying furniture as the colors shown may vary due to the printing process.

Wall Clearance: ST - 14", LG - 16", XL - 18"

### **NBS-CHR-XL**





**NBS-CHR-LG** 

#### **NBS-CHR-ST**



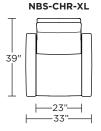


NBS-OTO-ST

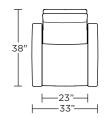
**NIMBUS** 

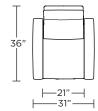
**NBS-OTO-ST** 



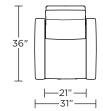


#### **NBS-CHR-LG**

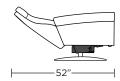




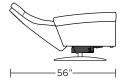
#### **NBS-CHR-ST**



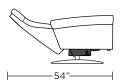
#### **NBS-CHR-ST**



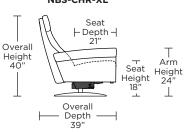
### **NBS-CHR-XL**



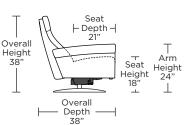
# **NBS-CHR-LG**



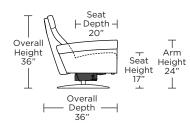
## **NBS-CHR-XL**



#### **NBS-CHR-LG**



#### **NBS-CHR-ST**



Scale: 1/4 inch = 1 foot All dimensions are approximate and subject to change. Specify components from the sitting position. V.03.28.19